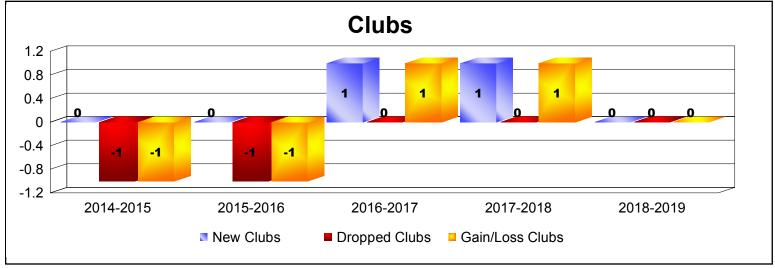
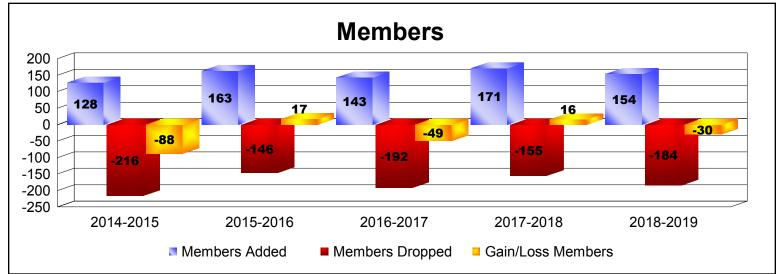
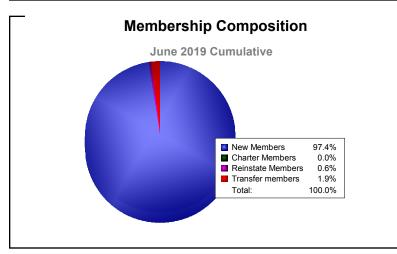
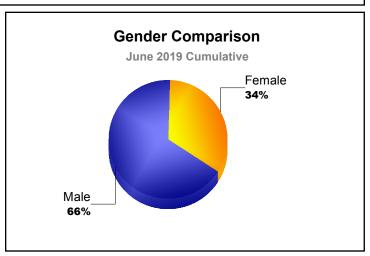
District 108IB3 As of June 2019 Cumulative

Year	New Clubs	Dropped Clubs	Gain/ Loss Clubs	New Members	Charter Members	Reinstate Members	Transfer Members	Total Member Added	Total Members Dropped	Gain/ Loss Members
2014-2015	0	-1	-1	105	0	7	16	128	-216	-88
2015-2016	0	-1	-1	145	0	3	15	163	-146	17
2016-2017	1	0	1	110	27	2	4	143	-192	-49
2017-2018	1	0	1	139	23	6	3	171	-155	16
2018-2019	0	0	0	150	0	1	3	154	-184	-30
Average	0	0	0	130	10	4	8	152	-179	-27









MBR0065 Page 1 of 1 10/3/2019 3:08:11PM